

# Wilcom EmbroideryStudio e4.2 Update 1 Release Notes

#### 04 April 2019

This file contains notes on the Wilcom EmbroideryStudio e4.2 Update 1 release. This update is intended for installation with any released version (already installed) of Wilcom EmbroideryStudio e4.2. It contains all improvements up to this release plus any previous updates.

**Note**: Administrative privileges are required to install the software update. If you are installing to a corporate network, an administrator password may be required during update installation.

# **Contents**

File handling improvements  ZSK 1 machine file color issue
ZSK 1 machine file color issue
Recognition of Auto Connectors and Objects/Outlines when exporting DST  Lettering improvements  Adding lettering to older designs  Normal and recent font list display  Normal and recent font list display  Thread color improvements  Single-click and double-click changes in Threads and Colorway Editor dockers  Miscellaneous improvements  French text in the German installation  Open Design button in Machine Manager  Unexpected disabling of toolbars & menus  Known issues and workarounds  Design Library measurement units  Missing design data in Design Library  6
Lettering improvements Adding lettering to older designs Normal and recent font list display  Thread color improvements Single-click and double-click changes in Threads and Colorway Editor dockers  Miscellaneous improvements French text in the German installation Open Design button in Machine Manager Unexpected disabling of toolbars & menus  Known issues and workarounds Design Library measurement units Missing design data in Design Library  6
Adding lettering to older designs 2 Normal and recent font list display 3 Thread color improvements 3 Single-click and double-click changes in Threads and Colorway Editor dockers 3 Miscellaneous improvements 4 French text in the German installation 4 Open Design button in Machine Manager 4 Unexpected disabling of toolbars & menus 4 Known issues and workarounds 4 Design Library measurement units 4 Missing design data in Design Library 6
Normal and recent font list display
Thread color improvements  Single-click and double-click changes in Threads and Colorway Editor dockers  Miscellaneous improvements  French text in the German installation  Open Design button in Machine Manager  Unexpected disabling of toolbars & menus  Known issues and workarounds  Design Library measurement units  Missing design data in Design Library  3 3 3 3 3 3 4 4 4 5 6 6 6 7 8 8 8 8 8 8 8 8 8 8 8 8 8 8 8 8
Single-click and double-click changes in Threads and Colorway Editor dockers  Miscellaneous improvements  French text in the German installation  Open Design button in Machine Manager  Unexpected disabling of toolbars & menus  Known issues and workarounds  Design Library measurement units  Missing design data in Design Library
Miscellaneous improvements
French text in the German installation
Open Design button in Machine Manager
Unexpected disabling of toolbars & menus
Known issues and workarounds
Design Library measurement units
Missing design data in Design Library6
System requirements
PC specifications7
Supported operating systems ‡
Free hard disk space †
Screen resolution ¥
Power plan
Assistance9
Contact9
Copyright9

# Improvements in ES e4.2 Update 1

EmbroideryStudio e4.2 now provides 64-bit operating system support. It has enhanced features, plus new design inclusions. The ES e4.2 Update 1 is a minor update to this release. See below for details...

### File handling improvements

The ES e4.2 Update 1 software update includes the following file handling improvements...

#### ZSK 1 machine file color issue

Problems have been reported when exporting designs to ZSK 1 machine file format. When edited in e4.2, design colors are sometimes switched. This issue has been solved with the release of Update 1.



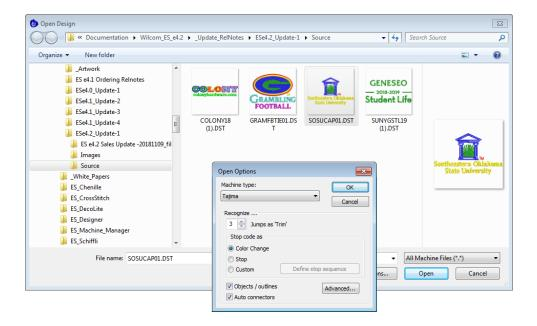
#### Recognition of empty jumps and empty stitches in DST files

Problems have been reported with incorrect recognition of certain combinations of empty jumps and empty stitches in DST files causing design integrity errors. This issue has been solved with the release of Update 1.



#### Recognition of Auto Connectors and Objects/Outlines when exporting DST

Problems have been reported when opening DST files with Auto Connectors and Objects/Outlines options enabled. The software may hang or crash when re-exporting files to DST or EMB formats. This issue has been solved with the release of Update 1.



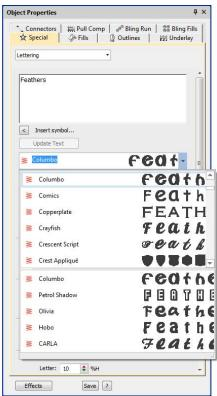
## **Lettering improvements**

The ES e4.2 Update 1 software update includes the following lettering improvements...

#### Adding lettering to older designs

Problems have been reported when adding text to some older designs. Text fails to be added. In some cases, new or duplicated objects are removed when 'Create Text' button is invoked using an old template. This issue has been solved with the release of Update 1.





#### Normal and recent font list display

Problems have occurred in the font list of both Object Properties and Monogramming dockers. The opened font list fails to display normal font list and recent font list at the same time. This issue has been solved with the release of Update 1.

#### Thread color improvements

The ES e4.2 Update 1 software update includes the following thread color improvements...

#### Single-click and double-click changes in Threads and Colorway Editor dockers

Problems have been experienced with the behavior of the changed thread selection mechanism in both the Threads and Colorway Editor dockers. The consensus has been to return to previous behavior. With the release of Update 1, thread color selection has reverted as follows...

- Single-clicking a thread in the Threads docker or Colorway Editor docker simply selects the color.
- Double-clicking a thread in either docker assigns it to the currently selected color in the Color toolbar and updates the Colorway Editor docker accordingly.
- Typing a code and pressing <Enter> in either docker has the same effect.
- The Assign Thread button has returned to Threads pane and Threads docker toolbar.
- The Add Color (+) button on the Color toolbar once again the sole mechanism for adding a color slot to the palette.

**Note**: The new mechanism for locating color blocks in the design window remains. Namely, click and hold a color slot in the Color toolbar to isolate the associated objects...





#### Miscellaneous improvements

The ES e4.2 Update 1 software update includes the following miscellaneous improvements...

#### French text in the German installation

Some French text appears in the German installation of EmbroideryStudio e4.2. This issue has been solved with the release of Update 1.

#### **Open Design button in Machine Manager**

Problems have been reported with the 'Open Design' button in Machine Manager. After opening Machine Manager and adding a machine, pressing the Open Design icon or using File > Open... has no effect. This issue has been solved with the release of Update 1.

#### Unexpected disabling of toolbars & menus

Problems have been reported with unexpected disabling of toolbars and menus when switching between operating modes. If switching from Design Library to Home Screen followed by Wilcom Workspace, toolbars and menus become temporarily disabled. This issue has been solved with the release of Update 1.

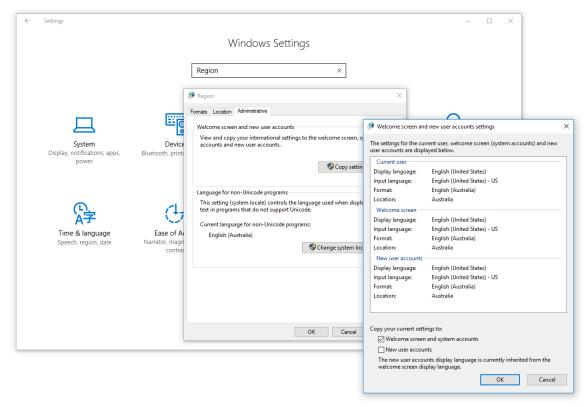
#### Known issues and workarounds

Since the release of ES e4, some issues have been reported with Design Library. The following workarounds are suggested...

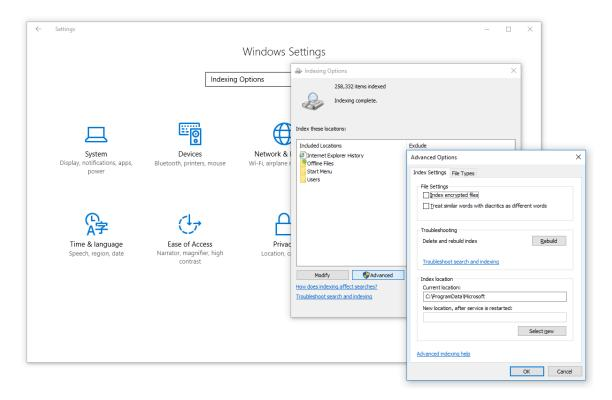
#### **Design Library measurement units**

Design Library displays measurement units according to your PC's regional measurement settings. However, when you change measurement units, these may not necessarily update immediately in Design Library wherever it uses indexed data. To fix this in Windows...

- 1. Apply regional settings to the System Account...
- Go to Start > Region.
- Select **Administrative** settings.

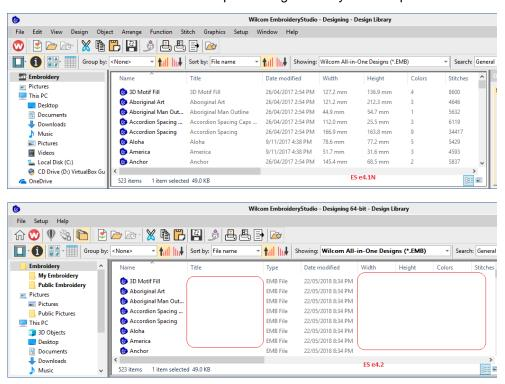


- Click Copy settings.
- Tick 'Welcome screen and system accounts'.
- Click OK. This will apply your regional settings to the System Account so any new designs should show in correct units.
- 2. For existing designs, rebuild the index as follows...
- Go to Start > Indexing Options.
- Click Advanced.
- Under 'Troubleshooting', click **Rebuild**. All your measurement units should now be consistent.



#### Missing design data in Design Library

Certain design data – title, width, height, colors, stitches – is not shown correctly in Design Library on some PCs. This problem may occur on machines that do not meet minimum requirements. Re-indexing usually helps though, so could also be suggested as another workaround. The problem may also occur when software is run on virtual machines with sub-spec settings. See System Requirements below.



# **System requirements**

Before you install, or if you experience operating problems, make sure that your computer meets the system requirements.

#### PC specifications

Check CPU/RAM as well as hard disk space. The table below provides minimum system requirements.

Component		Minimum	Recommended
CPU		Intel® Core i3 or AMD Athlon™ FX-60	Latest Intel Core i7 processor (3.2 GHz +)
Operating system	‡	Microsoft Windows 10, Windows 8.1 or Windows 7 64-bit all with latest Updates and Service Pack	Microsoft Windows 10 64-bit Edition all with latest Updates and Service Pack
Browser		IE 11.0 or later	Microsoft Edge or later
Memory		8 GB	16 GB or more
Hard disk size		80 GB	256 GB or more (Solid State Drive)
Free disk space	†	40 GB	60 GB or more
Graphics card		Support for Highest Color (32bit) and resolution (1600 x 900)	Support for Highest Color (32bit) and resolution (1920 x 1080 or higher)
			2 GB or more of graphics memory (non-integrated)
Monitor	¥	1600 x 900 screen resolution	Dual monitors capable of displaying 1920 x 1080 screen resolution
Mouse		USB mouse	USB mouse
USB port		Required for software installation and security device.	
Sound card		Required for online video help.	
Internet connection		Required for product activation and registration. Internet connection may also be required during installation in order to download Windows features.	

#### Supported operating systems ‡

Since EmbroideryStudio no longer supports Windows® 32-bit operating systems, we recommend updating to Windows® 10 (64-bit edition) with latest updates installed. You will, however, need to uninstall any earlier versions of CorelDRAW® Graphics Suite. For latest operating system information, visit the Wilcom Support Center at www.wilcom.com.au/support.

#### Free hard disk space †

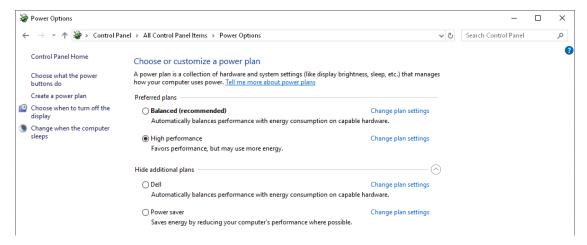
EmbroideryStudio occupies up to 5GB of hard disk space, depending on options installed. CorelDRAW® Graphics Suite also takes up an additional 3GB. However, you need additional free space for your applications to run smoothly.

#### Screen resolution ¥

Some controls may be hidden on the user interface if you run your monitor at low resolutions. The physical size of your monitor will have a bearing on the optimum screen resolution. Larger fonts will exacerbate the problem. If you experience visibility issues, try adjusting both screen resolution and font size. For example, a resolution of 1600 x 900 with a font size of 100% or 125% should be acceptable.

#### Power plan

For best performance make sure your PC is set to high performance power plan...



#### **Assistance**

If you encounter a problem with the EmbroideryStudio e4 software update, refer to the following sources for help:

- Wilcom EmbroideryStudio e4 online help select Help > Product Help
- Wilcom EmbroideryStudio e4 user documentation select Help > Reference Manual.
- Windows help select Start > Help and Support
- Windows manual documentation supplied with your hardware.

Note: Before seeking help, check that your PC meets the above system requirements.

#### Contact

If you have any questions, please contact your local Wilcom dealer or distributor in your country. For technical support please visit <a href="http://help.wilcom.com">http://help.wilcom.com</a>.

# Copyright

Copyright © 1990-2019 Wilcom International Pty Ltd and Wilcom Pty Ltd, Sydney Australia. All rights reserved.

No parts of this publication or the accompanying software may be copied or distributed, transmitted, transcribed, stored in a retrieval system or translated into any human or computer language, in any form or by any means, electronic, mechanical, magnetic, manual, or otherwise, or disclosed to any third party without the express written permission of:

Wilcom Pty Ltd. (A.B.N. 62 062 621 943) Level 3, 1-9 Glebe Point Rd, Glebe Sydney, New South Wales, 2037, Australia PO Box 1094 Broadway NSW 2007

Phone: +61 2 9578 5100 Fax: +61 2 9578 5108

Web: http://www.wilcom.com

TrueView and Point & Stitch are trademarks of Wilcom Pty Ltd. The EPS File Import/Export Converter used in this product is copyrighted by Access Softek, Inc. All rights reserved. The Code 39 TTF font, FREE3OF9.TTF, has been kindly supplied free of charge by Matthew Welch.